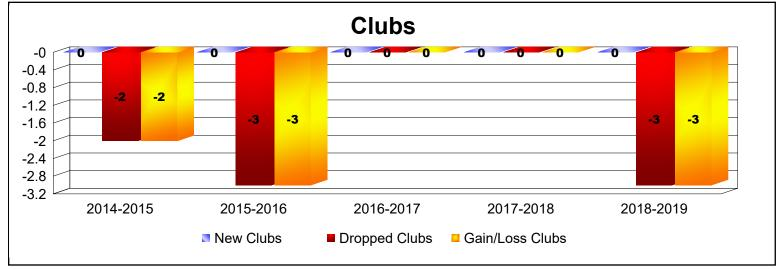
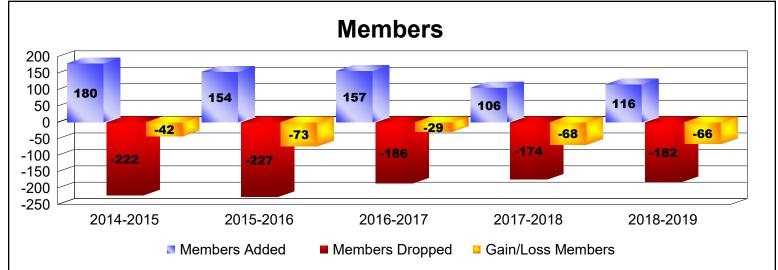
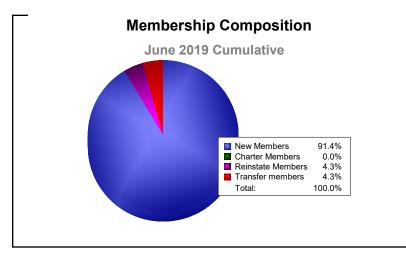
District 18 L

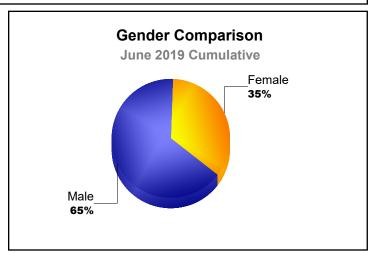
As of June 2019 Cumulative

Year	New Clubs	Dropped Clubs	Gain/ Loss Clubs	New Members	Charter Members	Reinstate Members	Transfer Members	Total Member Added	Total Members Dropped	Gain/ Loss Members
2014-2015	0	-2	-2	156	3	5	16	180	-222	-42
2015-2016	0	-3	-3	119	3	4	28	154	-227	-73
2016-2017	0	0	0	145	1	2	9	157	-186	-29
2017-2018	0	0	0	97	2	0	7	106	-174	-68
2018-2019	0	-3	-3	106	0	5	5	116	-182	-66
Average	0	-2	-2	125	2	3	13	143	-198	-56









MBR0065 Page 1 of 1 10/23/2019 1:29:20PM